°CLIMATE GROUP



Early market outlook report

Electrification of medium and heavy-duty trucks in India

Supporting partners:







°CLIMATE GROUP

TCCO India Projects Pvt Ltd

Trade Tower, Nehru Place, New Delhi, 110 019. India T +91 11 49874369 +91 11 49874368 info@theclimategroup.org www.theclimategroup.org

Message from the India Executive Director

Transport is one of the major contributors to climate change, accounting for around a quarter of global energyrelated greenhouse gas emissions. One of our objectives at Climate Group is to bring about change in the transport system. We do this by forming strong corporate and government networks that promote greater action and ambition on climate. We focus on creating platforms to enable scalable, replicable & equitable transition in this sector.

Electric transport offers a cutting-edge technological solution as it contributes to significant reductions in tailpipe emissions. Our <u>EV100</u> initiative convenes leading businesses who are committed to transitioning to 100% electric vehicles (EVs) and making them the new normal by 2030. These businesses are setting a benchmark in their operations by way of this transition and by installing charging infrastructure at their premises for staff and customers.

Likewise, the early adoption of electric medium and heavy-duty trucking can be propelled by businesses. To stimulate a faster switchover to EVs, Climate Group has launched <u>EV100+</u> (in September 2022), which brings together companies that have made the commitment to transition to zero emission medium and heavy-duty vehicles (MHDVs). Like EV100, it will generate a powerful demand signal for MHDVs from businesses, serve as a platform to share knowledge and enable policy.

Globally we're witnessing zero emission MHDVs gaining a big push, with specks of this transition in India being visible through the adoption of e-trucks by some Indian companies. JSW Steel has become the first Indian company to make the EV100+ commitment, and we expect this momentum to spread across several industry sectors where zero emission MHDVs are chosen over their incumbent diesel equivalents.

While the trucking industry in India is poised to grow, combined efforts from industry and government can help the country meet its net zero goals, in conjunction with its economic aspirations. The transition to electric medium and heavy-duty trucks is a critical aspect in the decarbonisation of the mobility sector. This Market Outlook Report will help create foundational awareness about the Indian trucking sector and establish a fact-based narrative for electric truck adoption in India, while underscoring the need for a time-bound transition.

Divya Sharma (India Executive Director, Climate Group)



TCCO India projects PVT Ltd, with corporate registration number U749990L2018PTC334187 is a subsidiary of the Climate Group registered in England and Wales as: The Climate Change Organisation, a limited company with company registration number 4964424. Charity registration number 1102909. Registered office address: The Clove Building, 4 Maguire Street, London SE1 2NQ.

Sudhendu J. Sinha

Adviser (Infrastructure Connectivity - / Transport & Electric Mobility) Tele.: 011-23096551 E-mall: sudhenduj.17@gov.in



भारत सरकार नीति आयोग, संसद मार्ग, नई दिल्ली-110 001 Government of India NATIONAL INSTITUTION FOR TRANSFORMING INDIA NITI Aayog, Parliament Street, New Delhi-110 001

Foreword

At COP26, India took a quantum leap of committing itself to become a net zero economy by 2070. Emissions from medium and heavy-duty vehicles accounts for over 30% of all on-road emission while it constitutes only 2% of the total vehicle population in India. Decarbonisation of road freight is imperative for India to achieve its net zero goal.

India's National Electric Mobility Mission Plan (NEMMP 2020) launched in 2013 laid out an early roadmap to support Electric Vehicle (EV) adoption, which now has been reinforced by two rounds of the FAME scheme to promote electric and hybrid vehicles and allied manufacturing. Such policies have boosted the Indian EV industry. According to a NITI study on future passenger and freight vehicle sales, India's weighted-average EV sales penetration has the potential to be about 70 percent in 2030.

EVs are witnessing an explosive growth in India in the light-duty freight and last mile goods delivery sector. EVs for public and personal mobility use is also steadily rising with electric buses and cars being deployed. However, the EV transition in the medium to heavy-trucking segments from diesel vehicles is yet to take off. Any early adoption of EVs in the trucking segment is bound to grow in applications where its viability is on the horizon first. The learnings can be easily leveraged for long-haul trucking in the future.

Similar to the transition unfolding globally, the transition to electric trucks in India will also be propelled by demand generated by companies in the first place. Already a few Indian companies including JSW, Tata Steel and Dalmia Cement are running programs to pilot and use electric trucks for reducing logistical costs. The foundational technology of electric buses, e-vans etc. can easily transfer to trucks.

This Early Market Outlook Report on Medium and Heavy Trucks prepared by Climate Group and PManifold Business Solutions is good reckoner providing an overall status of the trucking market in India and establishing the need for and challenges of electrification. In a scenario, where we expect the EV transition to first happen in certain trucking applications, the report has appraised several such use cases and enablers for adoption.

At NITI Aayog, we recognize that these are important facets of the trucking industry that need to be studied. We recognize the role that businesses can play in contributing to a successful shift towards sustainable freight movement through corporate adoption of electric trucks, it will help us inform new policies in the future.

Yours Sincerely (Sudhendu J Stnha)



एक कटम स्वचनता की ओर

Contents

Acknowledgment	6
Preface	7
Chapter 1: Landscape of Indian trucking industry	9
Classification of on-road vehicles in India	10
Salient features of Indian trucks	11
Original equipment manufacturers (OEM)	17
Key Takeaways	18
Chapter 2: Need for electrification of MHDTs in India	19
Emissions from MHDT segment	19
Current status of vehicle electrification	21
Competing Alternatives to Electric Trucks	22
Electricity Generation in India	23
Key Takeaways	24
Chapter 3: Examining trucking applications	25
Parameterisation of MHDT Use cases	25
Segmentation of MHDT Use cases in India	26
Profile of typical truck use cases in India	27
Key Takeaways	29
Chapter 4: Policy and business actions in India	31
Policies and targets for MHDT electrification	31
Levers of transformation	34
Business initiative towards accelerated MHDT electrification	34
Global examples for building a supportive regulatory e-MHDT ecosystem	36
Key Takeaways	38
Conclusion	39
References	41
Abbreviations	42
List of figures	43
List of tables	43
Annexure	45

Acknowledgment

Climate Group appreciates the support of ClimateWorks Foundation, Shakti Sustainable Energy Foundation and We Mean Business Coalition. We would like to thank the CALSTART team for sharing their insights and results of market research from the "Industry Assessment & Roadmap for Zero-Emission Medium and Heavy-Duty Trucks in India, 2021" report.

Report content:

<u>pManifold</u>: Rahul Bagdia, Vikrant Vaidya, Sayali Agade <u>Climate Group</u>: Nupur Ahuja, Kumar Nitant, Atul Mudaliar

Editing: Disha Arora, Disha Ramanan

Design: Aspire Design, New Delhi

About Climate Group

Climate Group is an international non-profit, publicly launched in 2004, with offices in London, Amsterdam, Beijing, New Delhi, and New York. Our mission is to drive climate action, fast. Our goal is a world of net zero carbon emissions by 2050, with greater prosperity for all. We do this by forming powerful networks of business and government, unlocking the power of collective action to move whole systems such as energy, transport, the built environment, industry, and food to a cleaner future. Together, we're helping to shift global markets and policies towards faster reductions in carbon emissions.

About pManifold Business Solutions

Incorporated in 2010, pManifold is e-Mobility, New Energy & Utilities focused Strategic Research and Consulting company that is enabling Smart and Clean Tech Markets development and growth in 1) Energy 2) Transport and E-Mobility 3) LVDC 4) Solar 5) Enviro 6) Urban sectors. It is helping industries and organisation innovate and transform their solutions, services, and business model, for faster reforms, higher customer experience and profitable market growth. It has successfully worked with various country governments across world and with prestigious organizations including GIZ, UNEP, ADB, World Bank, etc. It has a cross-functional skilled team and completed 250+ projects across 20+ countries.

Disclaimer

The report is a collaborative work of Climate Group and pManifold Business Solutions. It does not mean, however, that every group within the companies endorses every word in the report. The early market outlook report has been prepared for general informational purposes only and is not intended to be relied upon as accounting, tax, legal or other professional advice and does not accept any responsibility for the consequence of its use.

The examples quoted in the report and the list of identified use cases are by no means exhaustive. The industry is rapidly evolving in regard to electrification of MHDTs in India and has a promising growth potential in each use case that can be observed in the near future.

About our supporting partners



ClimateWorks Foundation is a global platform for philanthropy to innovate and accelerate climate solutions that scale. Our global programs and services equip philanthropy with knowledge, networks, and solutions to drive climate progress. Since 2008, ClimateWorks has granted over \$1.3 billion to more than 600 grantees in over 50 countries.



Shakti Sustainable Energy Foundation seeks to facilitate India's transition to a sustainable energy future by aiding the design and implementation of policies in the following areas: clean power, energy efficiency, sustainable urban transport, electric mobility, climate change mitigation and clean energy finance.



We Mean Business is a global nonprofit coalition working with the world's most influential businesses to take action on climate change. Its mission is to catalyse business and policy action to halve emissions by 2030 and accelerate an inclusive transition to a global net-zero economy by 2050.

Preface

Today trucks are a key enabler of global economic activity and play an essential role in delivering goods or commodities across every point of the economic value chain. However as the world entered the 21st century, with a pressing need to tackle GHG emissions and climate change, the evolution of trucks must be fast-tracked. The necessity for electrification of trucks also arises with the decarbonisation and carbon-neutrality goals of the Paris Agreement. Targeting electrification of medium and heavy-duty trucks (MHDT) by 2040 needs deliberate efforts from all stakeholders.

This report outlines the landscape of the Indian trucking industry, focussing on the electrification of the medium and heavy-duty trucks (MHDT) segment, and explores potential alternatives in the process. It anticipates that the GHG emissions might rise exponentially with developments in the MHDT sector due to projected economic growth, raising concerns for air quality, energy security and industrial competitiveness. The report presents a snapshot of various use cases and their profiles. The existing policies and programmes are shown alongside the potential enablers of the regulatory framework to facilitate corporate responsibility and contributions to electrifying MHDTs. While investigating the need for electrifying MHDTs, the early market report intends to put the spotlight on increasing demand for electric MHDTs and underlines the requirement of targeted policy.

Against the backdrop of the transition to electric vehicles (EVs) in the passenger & light duty vehicles segment, this report discusses the principal elements of the MHDT sector that will play a vital part in decarbonising freight transport in India. Corporates need to co-create with the government, and steady support from both will be essential for the regulation and implementation of policies. Continual demand signals from businesses to acquire resources and establishing infrastructure for electrification will enhance the ambition to electrify MHDTs.



Landscape of Indian trucking industry

MHDVs are vehicles, including passenger buses and goods vehicles, with GVW greater than or equal to 3.5T. All goods vehicles with GVW greater than or equal to 3.5T are classified as medium and heavy duty trucks.



MHDTs come under the broad umbrella of medium- and heavy-duty vehicles (MHDVs), including passenger and goods vehicles. MHDVs are vehicles, including passenger buses and goods vehicles, with GVW greater than or equal to 3.5T. All goods vehicles with GVW greater than or equal to 3.5T are classified as medium and heavy duty trucks. This Early Market Outlook report focuses predominantly on the Indian trucking industry, i.e., the MHDT segment, because of its potential impact on decarbonisation efforts across the transport sector. Several aspects have formed a crucial part of this chapter, including the constituents of road transportation and mapping of various stakeholders in the heavy trucking industry. In addition, this chapter lays the foundation for the following chapters, with a primary focus on understanding the operational challenges across the industry. A deep dive into such roadblocks of MHDTs

further allows for identifying essential elements of truck electrification-friendly factors, as discussed in subsequent chapters.

Classification of on-road vehicles

The Indian automotive industry is categorised based on vehicle types (2- and 3-wheelers, passenger vehicles and goods carriers) and classes (primarily by vehicle capabilities and passenger or payload capacity). Among these, goods vehicles form a crucial part of the transport ecosystem as they are relatively small in volume but account for a much larger share of fuel consumption and emissions,¹ essentially classified as light, medium or heavy goods vehicles as shown in Figure 1.

Trucks with GVW higher than 3.5T account for the most significant proportion of transport activity, with a share of over 80% of total road freight traffic.² These vehicles account for a high load capacity and drive large distances, typically for long-distance transport of large amounts of goods. Light commercial vehicles (GVW < 3.5T) have a limited modal share in India due to their low load capacity and ownership rates analogous to passenger cars. The ownership of these vehicles grows proportionately with increasing income and tends to stabilise once incomes exceed USD 30,000 per capita (IEA, 2017).²

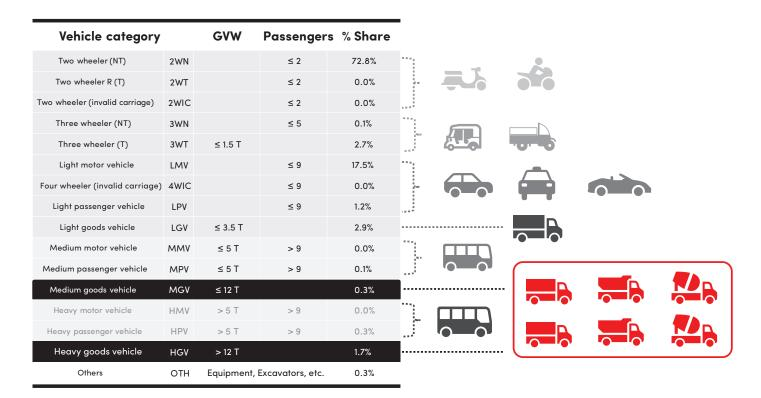


Figure 1: Classification of on-road vehicles in India³

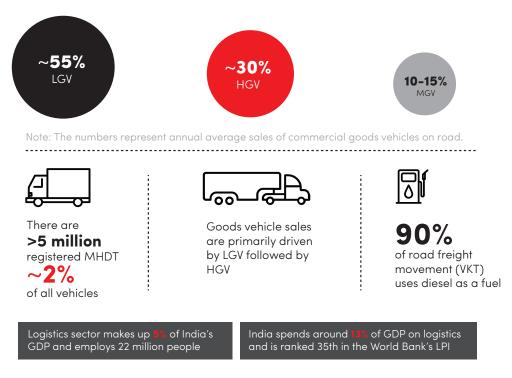
- 2 Decarbonising India's Transport System: Charting the Way Forward, ITF
- 3 Automotive Vehicle Classifications Automotive Research Association of India (ARAI)

Globally Freight vehicles constitute a small share of global on-road fleets (less than 4%) and vehicleequivalent miles travelled (10–15%). Yet they account for a high proportion of the on-road sector's energy consumption, greenhouse-gas emissions (27%), and toxic air pollutants (over 50% in the case of PM2.5 and NOx): ICCT 2019

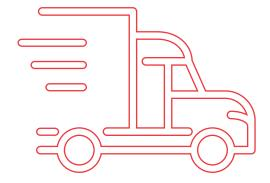
Salient features of Indian trucks

The Indian trucking industry has become the sixth largest market, with a sale of 210,967⁴ MHDT vehicles in 2021. MHDTs are vehicles with GVW ranging from 3.5 T to 55 T. Figure 2 broadly characterises the on-road fleet alongside the sales trend for these vehicles. The MHDT segment essentially fosters trade and ensures efficient transportation of goods throughout India.

Figure 2: Key features of trucking industry⁵



Note: **VKT** – Vehicle Kilometers Travelled, **LGV** – Light Goods Vehicles, **MGV** – Medium Goods Vehicles, **HGV** – Heavy Goods Vehicles, **LPI** – Logistics Performance Index, **GDP** – Gross Domestic Product



The Indian trucking industry is the sixth largest market in the world with more than 5 million registered vehicles accounting for 2% of all vehicles in India

5 pManifold analysis on data presented in Webinar organised by WRI on "Accelerating the Electrification of Urban Freight Sector'21" & <u>Vahan Dashboard</u> by MoRTH

^{4 &}lt;u>Vahan Dashboard</u> by MoRTH (2020-21)

Another set of statistics presented in Figure 3 compares the Indian trucking industry with the global market (US and EU) to showcase the highly unorganised and unregulated trucking ecosystem in the Indian transport sector.

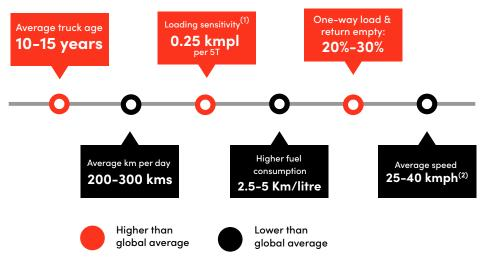


Figure 3: Unique operational characteristics of Indian trucking industry


Note:

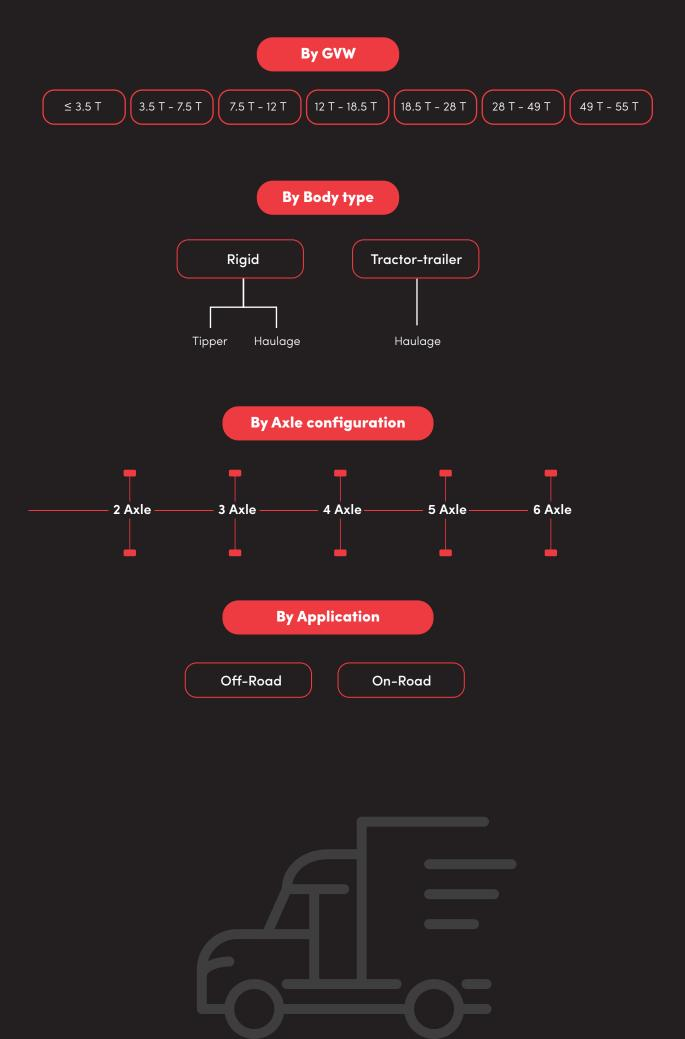
- Loading sensitivity is the sensitivity of fuel consumption to payload carried. 5T increase in payload results to 0.25 km/l decrease in fuel efficiency
- (2) On Expressways, average speed could be as high as 30-60 kmph. But due to congestion and smaller lanes, the speed of trucks is affected.

Classification by truck structure and weight

The Indian trucking industry can be classified based on the following as represented in figure 4:

- 1. Truck weight and carrying capacity
- 2. Truck structure or body-type ('Rigid' trucks with integrated load body vs 'Tractor-'Trailer' trucks)
- 3. Axle Configuration (total number of axles X by total number of axles with drive)
- 4. Primary Application ('Tippers' for dumping the load by tilting the load body vs 'Haulage' used to simply transport the load)






Classification of truck fleet operators by size

India's fleet sizes and definitions are highly distinctive and differ between various sources. Figure 5 shows the most widely used definition.

Figure 5: Ownership of fleet operators⁶



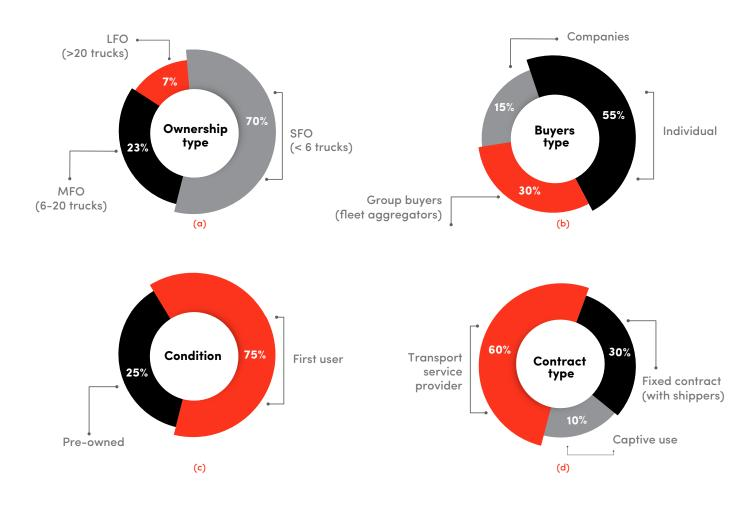
A few notable features of the Indian fleet landscape are:


- (a) India is dominated by SFO. Nearly 70% of the buyers own no more than six trucks and occupy about 30% of the on-road fleet. Similarly, 23% of buyers who own six to twenty trucks make up 38% of the on-road fleet.
- (b) Within the market, fleet trade is skewed towards individual buyers, with more than half of these buyers purchasing fleets for personal use.
- (c) Most truck owners have a small fleet size involving the trucks in their first lives between eight to ten years, post which they are usually re-sold. These trucks run primarily for 15 years before getting scrapped. Currently, the Government of India (GoI) is working on limiting the age of trucks to a maximum of 15 years, primarily to control pollution and reducing road accidents. There is also a second use of trucks but at the moment it is only limited to a few applications, such as in-port container movement, raw material transport from quarry to road hub etc.
- (d) In addition to preferring new-age trucks, several truck operators look for versatility in trucks that allows a switch between various applications and adapt to market demand. Only a fraction of these operators has fixed contracts.



6 Road turns rough for small fleet operators, <u>CRISIL</u>, Nov 2018







The truck operators are unable to capture the economies of scale because of the fragmented nature of the industry. A majority of them have a small operation and thus, lack the necessary human resource and other facilities to deal with the consignor/ consignee directly. The existing structure also makes it difficult to introduce new ideas to achieve road safety objectives, technology upgradation, professionalisation of management etc, as represented below.

Figure 7: Issues faced by truck operators in India



Diesel theft

On an average, 10% of diesel is stolen per trip



Driver stoppage

Every 50-70 km driver stop to cool down trucks, check wear and tear etc



Rising fuel prices

In last one year, diesel prices have gone up by 50%



Unorganised market

Unorganised cabin & load body-building, which are mostly cash transactions



Red-tapism

Digitisation of registration, passing and permit process can be part of e-Truck policy



Overloading

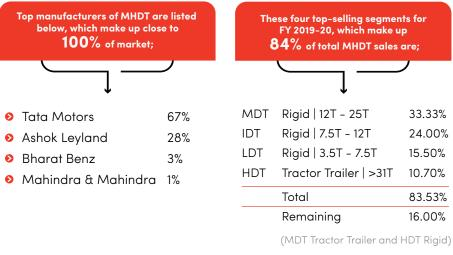
25-30% MHDT have 50 to 70% overloading



Original equipment manufacturers (OEM)

Apart from being the overall market leaders, Tata Motors and Ashok Leyland outsell all other manufacturers in each vehicle segment as represented in Figure 8. VEVC-Eicher and SML Isuzu are mostly present in light and intermediate truck segments. Mahindra & Mahindra and Bharat Benz sales are scattered across all segments. Along with this, looking at the overall segment sales for the MHDT market, the intermediate truck segment has traditionally been the largest seller.

Figure 8: Top-level profiling of manufacturers⁷



Dealing with these 4 players has the opportunity to cover electrification of the entire portfolio

Rigid segments of 3.5-12 T and 12-25 T make up for nearly three-fourth of the total MHDT sales



Key takeaways

⊘

(>)

>

Large-scale infrastructure programmes and booming construction promises great growth potential for MHDT Market.

Although low in volume, the MHDT sector is a significant contributor to pollution because,

- o it moves much more mass as compared to small vehicles;
- o it travels longer distances as compared to small vehicles.

Distinctive market characteristics -

- The market in India is quite fragmented and dominated by a few players from both the demand and supply sides. Therefore, large truck manufacturers with a bigger customer base are important for effecting change.
- Stricter emission standards will lead to a slight increase in technological sophistication and slowly but steadily encourage the technological development of Indian manufacturers.
- The fragmented nature of the Indian truck industry implies that operators are unable to derive economies of scale because of challenges such as high cost of financing, high incidence of taxes, low productivity, lack of wayside amenities etc.

and a substanting the second sec

1 1

1 1

1 1

11 11 11 11 11 11 11

....

Need for electrification of MHDTs in India



THE TRANSPORT SECTOR IS RESPONSIBLE FOR

28% OF GLOBAL ENERGY

DEMAND AND

23%

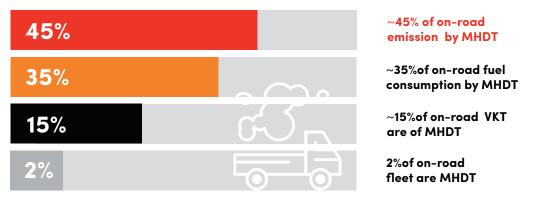
OF TOTAL ENERGY-RELATED CO2 EMISSIONS Within the broad framework of the Indian transport sector, MHDT have been explored in the previous chapter. Chapter 2 will discuss the need for electrification of MHDT in India. Besides this, the chapter will also summarise the present status of any alternatives for power trains, essential for stimulating the electrification of trucking in India.

Emissions from MHDT segment

The transport sector is responsible for 28% of global energy demand and 23% of total energy-related CO2 emissions (IPCC, 2019). The trucks emit about 45% of the total on-road transport sector emissions, even though only 2% of on-road fleet are trucks, as depicted in figure 9. It is because freight transport moves high mass and travels more distance, as discussed in Chapter 1. Therefore, creating an impact without decarbonising MHDT is largely impossible.

Figure 9: CO, emissions from the MHDT segment in India

MHDT sector is energy intensive and pollutes disproportionately



Indian MHDT market operates inefficiently than global MHDT market, considering MHDT utilization, ownership and highlighted issues

The rising demand for MHDT in India has supported the 'country's rapid economic growth over the past decade. However, driving growth in freight activity has also led to increased oil consumption and carbon emissions, as shown in figure 9. The emissions are forecasted to double by 2040, resulting in worsening impact of air pollution along with rising urbanisation.

Table 1: Projected growth of MHDTs and its emissions in India®

We expect the annual sales of MHDTs to grow from 368 thousand units in 2021 to ~800 thousand units in 2040. GHG emissions from MHDT are projected to increase by 100% by 2040 from 700 to 1,500 million T

Projected growth of emissions from MHDT, increasing fuel costs, the imminent withdrawal of concessions for diesel in key industry segments and increasingly stricter emission norms might be an encouraging factor for companies in considering the transition to electrify MHDT segment. The result of this switch may lead to an accelerated adoption scenario, resulting in substantial CO₂ emission reduction. Hence, it will help India achieve three of its national priorities, namely air quality, energy security and industrial competitiveness, in addition to supporting GHG emission reductions.

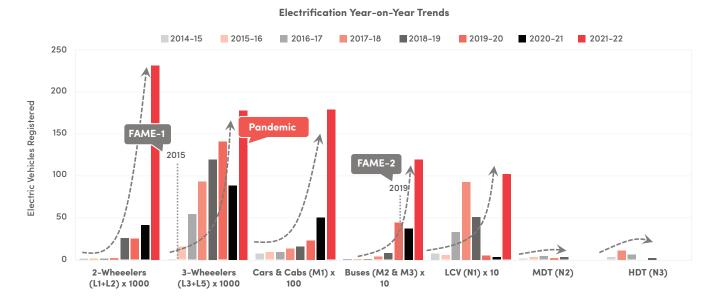
⁸ Industry Assessment and Roadmap for ZE-MHDT, 2021, CALSTART

Current status of vehicle electrification

Evidently, all EV segments except MDT & HDT registered strong growth in the last five years (Figure 10).

The absence of distinct state-level policies and incentives (financial and non-financial) have contributed to sluggish growth in MHDT segment. Many states in India have EV policies, but most are currently silent for the MHDT segment.

Figure 10: Electric vehicle adoption trends from 2014–15 to 2021–22⁹



In terms of demand incentivisation, there have been a couple of iterations by the government on vehicle subsidies. FAME 1 (Faster Adoption and Manufacturing of (Hybrid &) Electric Vehicles) scheme was rolled out by the Ministry of Heavy Industries and Public Enterprises (MoHIPE) in 2015 and continued until 2019. It was immediately followed by FAME 2, originally scheduled to operate till 2021 but extended further due to the pandemic leading to low fund utilisation. The FAME 2 scheme, incentivising the purchase of vehicles in 2-wheeler, 3-wheeler, car and public transport bus segments, has been an impetus for growth of EVs as shown in Figure 10. However, the private buses and commercial goods carrier segments have no provision in this scheme. Thus, adequate provisioning for MHDT segment in the regulatory framework has great potential to spur growth of this segment.

Competing alternatives to electric trucks

With rising diesel/petrol prices, it was anticipated that the case for adopting e-trucks would become favourable. However, obstacles arising from robust competing alternatives might cause disruptions which will have to be monitored.

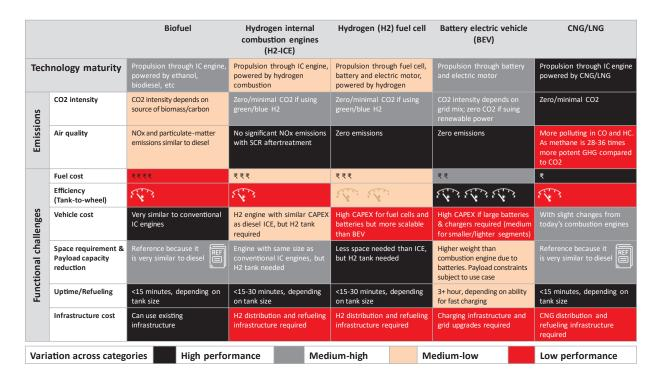
The MHDT segment contributes to huge amount of tailpipe emissions (CO2 and NOx) because of its high annual fuel consumption and the tonnage of goods moved through trucks.¹⁰ In addition, engines sometimes run rich air-fuel mixtures due to underpowered ICE, typical with this segment in India, leading to particulate matter emissions through smoke and soot. In regions of high fuel concentrations, soot can easily form especially at

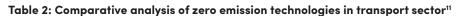
⁹ pManifold analysis on data from <u>Vahan Dashboard</u> by MoRTH (Govt. of India) till May '22

¹⁰ Impact of biofuels on air pollutant emissions from road vehicles (MON-RPT-033-DTS-2008-01737), 2008, TNO

high loads and speeds. This shifts the perception in favour of alternate fuels like biofuel, hydrogen internal combustion engines (H2-ICEs), hydrogen fuel-cell electric vehicles (FCEVs), CNG/LNG. These fuels are also considered as alternatives because of its low operational expenditure alongside ability to abate emissions.

In contrast, <u>Table 2</u> depicts a list of advantages and limitations associated with the competing alternatives of zero emission technologies.







Battery-electric vehicles and hydrogen fuel cells are potential alternatives to zero emission trucks that can help achieve carbon-neutrality by 2070. Alternate fuels like CNG can help reduce operating costs (which have spiked due to rising diesel prices), but emits methane which is 28-36 times more potent than CO2 as a GHG gas. Even a tiny leakage during operation can undo the CO2 emission reduction it brings about.¹² This makes the battery and hydrogen fuel cell technology the potential alternatives towards achieving the net zero GHG emission target by 2070 as pledged at COP26.¹³ In addition to this, the battery-electric vehicles are favourable for MHDT segment as the 'hydrogen fuel cell' technology is still in a nascent stage of development. But the benefits of electric trucks will only increase as renewable energy becomes increasingly available to power vehicles.

¹¹ pManifold analysis of data from <u>MDPI</u> and <u>Stakeholder Primary Consultation</u>

¹² US Environment Protection Agency (EPA) – Green-House Gas Potential

¹³ Net-Zero by 2070 Pledge

Electricity generation in India

India generated nearly 35% of grid capacity from non-emitting sources in 2021¹⁴. Even though coal remains the primary source of electricity generation, its share is declining over time, allowing for a reduction in emissions from the power sector, as shown in <u>Figure 11</u>. In addition, the share of renewables is multiplying, thereby reducing the carbon footprint from the energy usage for charging e-trucks.

India possesses a substantial amount of untapped potential for solar energy. It is estimated that India's landmass receives over 5,000 trillion kWh of energy every year, with most of the country receiving between 4 and 7 kWh per square meter daily. It is possible to successfully harness the power of solar photovoltaics, which provides India with enormous scalability.¹⁵ The draft electricity rules (Promoting renewable energy through green energy open access), 2021, also support the need for increased scalability of solar power. This policy now enables any consumer above 100 kW hour load, including residential societies, commercial complexes, or charging stations, to source green power from any source other than the local distribution supplier.¹⁶

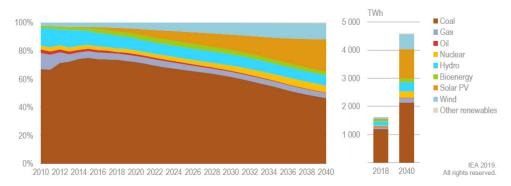


Figure 11: Electricity generation by source in India, historical and projected¹⁷

Further, it can be inferred from the research that aggressive pollution control measures are easier to deploy in fixed power generation units than moving ICE vehicles. It follows that the electrification of the MHDT market is essential to any programme aiming to reduce emissions from motor vehicles.

^{14 &}lt;u>Central Electricity Authority dashboard</u>

¹⁵ https://mnre.gov.in/solar/current-status/#:~:text=India%20is%20endowed%20with%20vast,providing%20 huge%20scalability%20in%20India.

¹⁶ https://economictimes.indiatimes.com/industry/renewables/view-green-energy-open-access-rules-2022-is-

a-good-start/articleshow/92173255.cms

¹⁷ Energy Policy review, India 2020, IEA

Key takeaways

 \diamond

 \bigcirc

- There is favourable case for zero emission trucks due to high tailpipe emissions from MHDTs. However, electrification of MHDTs is still at a nascent stage as compared to other segments.
 - Fuels such as CNG/LNG, biofuels, hydrogen, etc. will compete and determine the pace of adoption of EVs.
 - Total emissions from e-MHDT will reduce with an increased usage of renewable energy in the grid.

- 1

Examining trucking applications

OUT OF THE 13 IDENTIFIED APPLICATIONS, PARCEL/FMCG/ MARKET LOAD HAS LARGEST ON-ROAD TRUCK FLEET SHARE

45%

FOLLOWED BY PERISHABLE GOODS

18% AND MILK/EDIBLE OIL TANKER

9%

To set the stage for a discussion on MHDT use cases in India, this chapter approaches the profiles of several such use-cases along with their schematic classification.

Parameterisation of MHDT use cases

Freight transport is extensively fragmented. It can be characterised in multiple ways, such as from the functional sense (from niche monopolies to severe competition), service sense (from single driver-owner to large professional 'carriers' fleets), operational dimension (across the country or specific routes or even local operation), and so on.

Primarily, freight transport can be distinguished based on the type of goods and distance, as depicted in Figure 13. The selection of vehicles and storage is generally based on the following, as shown in <u>figure 12</u>.

Figure 12: Primary characteristics of freight transport



• Recharging time is significantly higher than refueling time

Segmentation of MHDT use cases

Based on the type of goods and distance that trucks typically travel, the study while examining a wide range of applications has broadly been categorised into 13 use-cases.

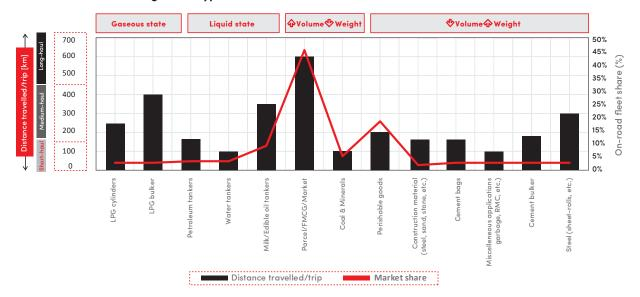


Figure 13: Typical MHDT use cases in India

The loading capacity of a road freight vehicle is limited by weight or volume, and the density of the load helps determine the goods type for a particular vehicle. This is broadly classified as:

- Gaseous state
- Liquid state
- High volume and low weight
- Low volume and high weight

Apart from this, freight movement can be well defined in terms of distance, payload and time-sensitiveness of delivery.

- Short haul (0-150 kms): movement of goods terminating within city boundaries
- Medium haul (150-450 kms): movement of goods within a region, state or metropolitan area
- Long haul (>450 kms): movement of goods across countries or states

In addition to the above classification of use cases, each application has definite and quantifiable parameters for electrification. Out of the broadly categorised 13 application, parcel/FMCG/market load has largest on-road truck fleet share (45%) followed by perishable goods (18%) and milk/edible oil taker (9%) as shown in Figure 13.

Profile of typical truck use cases in India.

Parcel/FMCG/Market



Perishable goods



Water tankers



Petroleum tankers



Milk/Edible oil tankers



- Orries regular/irregular shape of goods packages
- Performs long-haul trip
- Mixed density payload
- Moderate overloading propensity
- Medium speed of 40-60 kmph
- > High Corporate and government Influence
- Ontributes 15% in terms of CO2 share
- Medium energy consumption from 0.7 kWh/km to 1.3 kWh/km
- Deteriorates over a short time
- Mix payload, time sensitive transportation
- Lower overloading propensity
- Perishable & fragile
- High speed of 50-60 kmph
- Traditionally unorganised market with low corporate or government influence.
- Contributes 2% in terms of CO2 share
- Medium energy consumption from 0.6 kWh/km to 1 kWh/km
- Permanently mounted tank for transporting water
- More overloading propensity
- Low speed of 20–35 kmph
- Dow corporate / government influence
- Ontributes 4% in terms of CO2 share
- Medium energy consumption from 0.5 kWh/km to 0.9 kWh/km
- Designed specifically for transport petroleum products in bulk
- Highly regulated, dangerous and hence no overloading
- Output the set of t
- ♦ Medium speed of 45-55 kmph
- High corporate and government influence
- Ocontributes 4% in terms of CO2 share
- > High energy consumption from 1.2 kWh/km to 1.5 kWh/km
- Mobile bulk container used to transport wholesale
- Highly regulated and hence no overloading
- Medium speed of 45-55 kmph
- Medium corporate and government influence
- Ocontribute 1.3% in terms of CO2 share
- Medium energy consumption from 0.7 kWh/km to 1 kWh/km

LPG cylinders & Cement bagsbags



Construction material (steel, sand, stone, etc.)



Steel (sheet-rolls, etc.)





Coal & Minerals



Miscellaneous applications (garbage, RMC, etc.)



- Transports goods from distributor to end-user (short and medium haul trips)
- More overloading propensity
- Medium speed of 45-60 kmph
- High corporate influence (Cement bags) and high government influence (LPG cylinders)
- Ontributes 4% in terms of CO2 share
- Medium energy consumption from 0.6 kWh/km to 1.5 kWh/km
- Only used between mineral/quarry to bulk transportation centres
- Short haul trips
- Dow propensity of overloading
- Low speed of 20–30 kmph
- Solution Low corporate and government influence
- Ontributes 3.5% in terms of CO2 share
- Medium energy consumption from 0.8 kWh/km to 1.3 kWh/km
- Senerally medium to long haul trips
- O Carries steel rolls, plates, sections and finished products (less volume, more weight)
- More overloading propensity
- ♦ Low speed of 20–30 kmph
- Medium corporate and government influence
- Ontributes 11% in terms of CO2 share
- High energy consumption from 1.2 kWh/km to 1.75 kWh/km
- LPG bulker & Cement bulker 📀 Transports goods from factory outlet to distributors (medium and long-haul trips)
 - No overloading
 - O Carry bulk goods
 - ♦ Low speed of 35–45 kmph
 - Medium corporate influence (cement bulker) and high government influence (LPG bulker)
 - Ontributes 6% in terms of CO2 share
 - > High energy consumption from 0.8 kWh/km to 1.3 kWh/km
 - Only used between mineral/quarry to bulk transportation centres
 - Short haul trips
 - Dow propensity of overloading
 - Low speed of 20-25 kmph
 - Medium corporate and government influence
 - Ontributes 3% in terms of CO2 share
 - > High energy consumption from 1 kWh/km to 1.3 kWh/km
 - Onstruction material/waste handling
 - Senerally short haul trips
 - S Low propensity of overloading
 - Low speed of 20–30 kmph
 - Low corporate and government influence
 - Ontributes 3.5% in terms of CO2 share
 - > High energy consumption from 0.8 kWh/km to 1.3 kWh/km

Key takeaways

The type of goods (weight & volume) & distance travelled are the two most important factors that determine the truck usage.

Overloading seems to increase with density of payload, as operators seek to maximise load-body (volume) utilisation.

> As use cases become more organised and regulated, the propensity to overload seems to decrease.

Use-cases with more predictable and definite conditions are possibly best beachhead application for EV transition.

RURI



 \mathbf{S}

 \triangleright



Policy and business actions in India

The existing policy regime for ZEVs lacks focus on ZE-MHDTs. A conscious support from businesses and adequate policy push will significantly drive the large-scale deployment of electric MHDT in India. The existing policy and the regulatory ecosystem in the country will be examined, along with specific pre-set policies, targets and recent interventions. An implication of the regulatory framework is also reviewed through potential challenges and the enablers necessary for adoption of electric MHDT.

Policies and targets for MHDT electrification

India has a portfolio of policies and supportive market trends that can accelerate the transition to effective, costefficient, clean and safe freight movement. <u>Table 3</u> provides a summary of the nationwide policies and targets for freight electrification till date.

Table 3: Nation-wide policies and targets towards freight electrification



The current status of policy & schemes received for electrification in MHDT segment has been summarised in <u>Table 4</u>.



Category	Illustrative indicators	Generic ZEV framework (3-wheelers, Buses, etc.)	ZE-MHDT focus
Government entities			
Policy	Central policy	0	0
	State policy	14 notified state policies / 28 states	0
Regulatory	Regulations and standards governing ICE emissions	ο	0
	Regulations and standards specific to electric vehicles	0	
Willingness for budget provision	Incentive schemes – e.g., FAME 2	0	0
Pilots	Implemented / in-pipeline e.g., NHforEV, e-City buses, etc.	0	0
Awareness campaigns	Communication for EV awareness and usage guidelines	0	0
Capacity building	Product engineering, marketing and service		0
Industry association			
Demand aggregation	Focus groups within association and between associations		0
Standardisation	Requirement harmonisation, modular batteries, etc.	0	0
Capacity building	Product engineering, marketing and service		
Think-tanks and policy of	advocates		
Policy advocacy	Policy recommendations with substantiative analysis	0	0
Awareness campaigns	Communication for EV awareness and use guidelines	0	0
Funding institution			
Willingness for funding	Pilots and initiatives financed	0	0
Capacity building	Product engineering, marketing and service		0
Overall		0	0

• Green – High regulatory support

Yellow - Limited/Moderate regulatory support

• Red – No regulatory support

There is a lack of electric MHDT models in the market, mainly because of low demand and inadequate policy push. If MHDTs were included in the policy and regulatory framework by the decision makers, as described in Table 4, OEMs would be encouraged to spend more on R&D. This is expected to boost the introduction of electric MHDT models in the Indian market. Therefore, electrification of MHDT could be facilitated by the right policy push, potentially through its inclusion in FAME II or subsequent revision of the policy.

Levers of transformation

Indian stakeholders need to shift toward a new freight paradigm that is more costeffective, clean and efficient. The study has identified potential barriers and their root cause while taking stock of the entire value chain of e-MHDT in the process (from vehicle production to vehicle disposal).

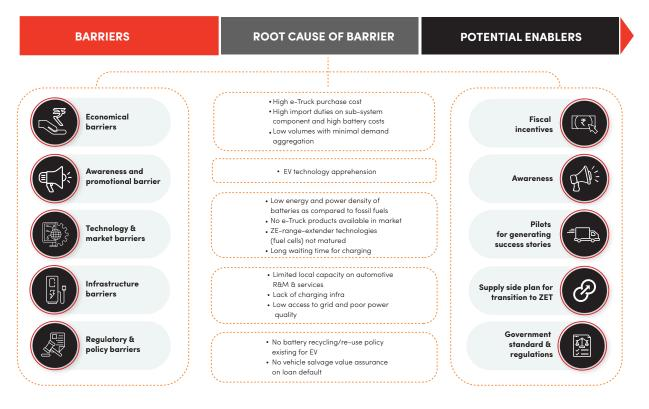


Figure 14: Identified barriers and potential enablers towards MHDT electrification

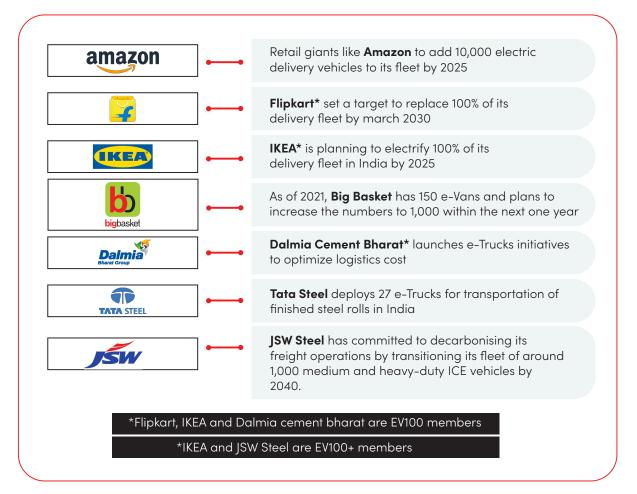
Scaled-up deployment of e-MHDTs can be stimulated by clear demand signals from businesses. This has been elaborated in the following section.

Business initiative towards accelerated MHDT electrification

Early adoption of electric medium and heavy freight trucking is anticipated to be boosted by business adoption in demand and supply side companies, identical to the electric transition that is unfolding in the passenger segment.

Some prominent demand side companies aiming to support the electrification of MHDT are represented in Figure 15.

Figure 15: Demand side business action



India has 1,640 operational public charging stations, out of which only 2% are fast charging stations. To increase the deployment of public charging stations across India, the Department of Heavy Industries has sanctioned 2,877 public charging stations in 68 cities across 25 states/UTs¹⁸ as a part of the FAME II scheme. Capacity addition to the infrastructure is, thus, believed to instil confidence and encourage EV adoption among the buyers.

The automotive OEMs are slowly taking cognisance of the business case for the e-trucks in MHDT segment. BYD and TATA motors have launched few models in the MHDT segment and companies like Infraprime logistics technologies, Daimler, Olectra, etc. have planned to commercially launch e-trucks models in the upcoming years. There are many new age companies like EVage, ElectronEV, Kalyani Powertrain, and others that are foraying into the segment with fit-for-purpose platforms and retrofitting options.

¹⁸ Ministry of Heavy Industries

Global examples for building a supportive regulatory e-MHDT ecosystem¹⁹

A few examples are represented below to spotlight the various pathways for accelerating use of e-MHDT.

Advanced Clean trucks rule and PG&'E's EV fleet program

- California recently adopted²⁰ the Advanced Clean Trucks (ACT) rule mandating the truck OEMs to have a proportion of their annual sales through electric trucks from 2024
- This mandate has been envisioned to abate 17T (cummulative) CO₂ emissions incurring net cumulative benefits of more than INR 80,000 crore. Additionally, this will benefit the state through 5 lakh electric trucks adoption by 2040
- Many private sector organisations are deploying decarbonisation programmes in California. A notable example is Pacific Gas and Electric (PG&E), an electricity utility and distribution company. PG&'E's EV fleet programme sets up charging infrastructure for MHDT, and establishes EV tariffs, especially for trucks, to help spur the adoption of EVs in the freight segment

Electric trucks – The Norway experience

- Pilot projects were undertaken to identify and test the feasibility and performance of 21 freight EVs for a period between 2016-2019
- The results favoured the freight EVs because of the associated low operational costs and pleasant driving experiences. It was also found to be four-five times less energy intensive than the ICE vehicles



 Fast Tracking Freight in India, RMI, 2021

 20
 Advanced Clean Trucks rule guideline

SHENZHEN, CHINA

EV Policy in Shenzhen

- Fiscal and non-fiscal incentives and other policy measures in Shenzhen include:
 - Upfront purchase incentives were offered by national and city government for Electric Logistics Vehicles (ELVs), helping achieve a purchase cost parity with ICE vehicles
 - Special road privilege limits the movement of ICE vehicles in the city areas & roads that were declared as green zones
 - EV charging subsidies are provided to charging companies
 - Mandates and targets were set by provincial and city administration. For example, around 30% of the parking space was provided for EV charging and installing EV chargers in all new commercial buildings

Deliver Electric Delhi

• The Delhi government approved its EV policy in 2019. It aims to make 25% of new vehicle sales electric by 2024. To support the electrification of the freight segment, a coalition of 36 e-commerce companies & fleet aggregators announced the formation of a working group to launch a first-of-a-kind pilot - Deliver Electric Delhi - to electrify goods-carrier vehicles in Delhi

DELHI, INDIA

Key takeaways

 \mathbf{O}

 \bigcirc

 \mathbf{S}

Industry, consumer, manufacturer and regulator need to act together for building a roadmap in favour of net zero targets.

Policy actions must encourage and facilitate businesses to consciously play their part in decarbonisation of MHDTs. The policy enablers are also identified to promote this need for amendments in policies that push the businesses towards transition.


Potential barriers to the transition vis-a-vis policy actions should be carefully addressed to avoid gaps in implementation.

www.meat

isuz

69

Conclusion



The transportation sector is responsible for nearly 14% of 'India's total GHG emissions and is growing exponentially.²¹ Out of this, road transport accounts for over 90% of transport emissions in the country. Therefore, to reach carbon neutrality by 2070²², India needs to stimulate actions towards decarbonisation of road transport at a rapid rate. Electrification is a prominent strategy for undertaking decarbonisation, considering that India is already targeting electricity generation from renewable sources for a cleaner grid.

Substantial reduction could then be observed in both tailpipe and lifecycle vehicular emissions. This would further imply a maximisation of economic savings at the national level. Even though the efforts for electric transition in the passenger segment have been expansive, limited focus has been put in the MHDT segment. In India, MHDT comprises only 2% of the total vehicle population but contributes over 45% to the overall vehicular road transport emissions, which is disproportionately high compared to their share of the total vehicle population. Electrification is thus unparalleled against any initiative taken towards the elimination of vehicular emissions.

Evidently, three major drivers can support the e-MHDT market in India, as identified from consultations. The first driver is the total cost of ownership (TCO) for price sensitive markets like India. However, customers are becoming more educated about TCO like reliability and repair costs. This sort of thinking will shape the future. The second driver is the availability of robust infrastructure and support services (for example, charging, spare parts etc.). Thirdly, adoption will be enabled by the regulatory environment, which includes:

- Country-level emission regulations (for example, potential carbon dioxide fleet targets);
- Local access policies (for example, emission-free zones); and
- Simple import regulations (for example, low customs duties, declining state regulation) which will substantially ease market entry for foreign manufacturers.
- 21 Decarbonising the Indian transport sector pathways and policies, 2020
- 22 COP 26, Pledge

Consultations with demand side operators of different use cases helped build an understanding of certain unique aspects of trucking in India.

Targeted action from government, innovators, consumer and industry can accelerate the transition to e-MHDTs, as shown in <u>figure 16</u>. Moreover, we anticipate that the actions must involve vehicle funding, infrastructure deployment and a regulatory framework. Active involvement of and coordination between all stakeholders will additionally aid the implementation of transition strategies in the MHDT segment.

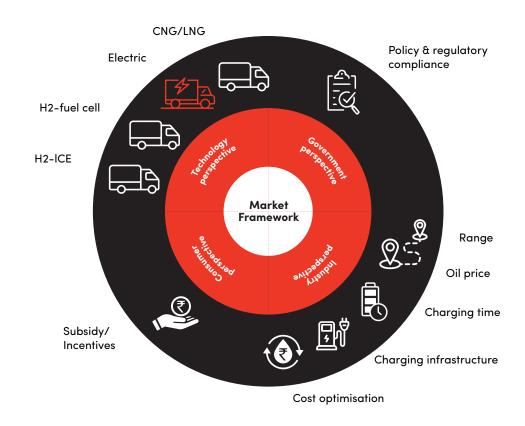


Figure 16: Integrated approach for MHDT electrification

Hence, the early market outlook for medium and heavy-duty electric vehicle transition investigates the opportunity for MHDT electrification, its inherent advantages and identifies use-cases where the switchover to EVs can happen first with business support & influence. Furthermore, it provides a comprehensive review of the intricacies of India's MHDT business laws, targets, existing interventions and underlying electrification challenges, while stating on the urgency for decarbonising MHDT.

References

Working paper on Prospects for fuel efficiency, electrification and fleet decarbonisation, ICCT and Meszler Engineering Services, 2019. <u>Working Paper 20 - cover - A4.indd</u> (globalfueleconomy.org)

Automotive Vehicle Classifications – Automotive Research Association of India (ARAI), 2018. <u>1122018124347PMAIS-053_7amds_and_Corri_1.PDF</u> (araiindia.com)

Decarbonising 'India's Transport System, ITF, 2021. <u>Decarbonising India's Transport</u> System: Charting the Way Forward (itf-oecd.org)

Vahan Dashboard by MoRTH. https://vahan.parivahan.gov.in/vahan4dashboard/vahan/view/reportview.xhtml

Road turns rough for small fleet operators, CRISIL, 2018. <u>https://www.crisil.com/content/</u> dam/crisil/our-analysis/reports/Research/documents/2018/november/crisil-researchopinion-road-turns-rough-for-small-fleet-operators.pdf

Market analysis of heavy-duty vehicles in india for fiscal years 2019–20 and 2020–21, ICCT. https://theicct.org/publication/market-analysis-of-heavy-duty-vehicles-in-india-for-fiscal-years-2019-20-and-2020-21/

Industry Assessment and Roadmap for ZE-MHDT, 2021, CALSTART. https://globaldrivetozero.org/2022/03/28/industry-assessment-roadmap-for-zeroemission-medium-and-heavy-duty-trucks-in-india/

Impact of biofuels on air pollutant emissions from road vehicles, 2008, TNO. https://english.rvo.nl/sites/default/files/2013/11/Rapport%20Impact%20of%20biofuels%20 on%20air%20pollutant%20emissions%20from%20road%20vehicles%20TNO-08-06.pdf

Wire Article: How Feasible Is Narendra 'Modi's 'Net-Zero by 2070' Pledge? <u>https://</u> thewire.in/environment/watch-explained-how-feasible-is-narendra-modis-net-zeroby-2070-pledge

Central Electricity Authority dashboard. Dashboard - Central Electricity Authority (cea.nic.in)

The Economic Times Article: Green energy open access rules 2022 is a good start. https://economictimes.indiatimes.com/industry/renewables/view-green-energyopen-access-rules-2022-is-a-good-start/articleshow/92173255.cms?utm_ source=contentofinterest&utm_medium=text&utm_campaign=cppst


Energy Policy review, India 2020, IEA. India 2020 - Analysis - IEA

Fast tracking freight in India, 2021, RMI. FreightReportNationalLevel.pdf (niti.gov.in)

Decarbonising the Indian transport sector pathways and policies, 2020, Climate Action Tracker. <u>CAT_2020-12-09_Report_DecarbonisingIndianTransportSector_Dec2020.pdf</u> (climateactiontracker.org)

Abbreviations

АСТ	Advanced Clean Trucks
ARAI	Automotive Research Association of India
BEV	Battery Electric Vehicle
BS	Bharat Stage
CAFE	Corporate Average Fuel Economy
CNG	Compressed Natural Gas
COP26	Conference of Parties
DHI	Department of Heavy Industry
EU	European Union
EV	Electric Vehicle
FAME	Faster Adoption and Manufacturing of Hybrid and Electric Vehicles
FCEV	Fuel Cell Electric Vehicles
FMCG	Fast-Moving Consumer Goods
GDP	Gross Domestic Product
GHG	Green House Gas
GOI	Government of India
GVW	Gross Vehicle Weight
HDT	Heavy-duty Trucks
HGV	Heavy Goods Vehicle
ICE	Internal Combustion Engine
IDT	Intermediate-duty Truck
IEA	International Energy Agency
IPCC	Intergovernmental Panel on Climate Change
LCV	Light Commercial Vehicle
LDT	Light-duty Truck
LNG	Liquefied Natural Gas
LPI	Logistics Performance Index
LPG	Liquefied Petroleum Gas
LGV	Light Goods Vehicle
MDT	Medium-duty Trucks
MoRTH	Ministry of Road Transport and Highways
ΜοΗΙΡΕ	Ministry of Heavy Industries and Public Enterprises
ΜοΡ	Ministry of Power
MGV	Medium Goods Vehicle
MHDT	Medium and Heavy-duty Trucks
MHDV	Medium and Heavy-duty Vehicles
мні	Ministry of Heavy Industries
NBFC	Non-Banking Financial Company
NEMMP	National Electric Mobility Mission Plan
OEM	Original Equipment Manufacturer
OPEX	Operating expenses
RTO	Road Transport Office
SFO	Small Fleet Operator
T	metric tons
TCO	Total Cost of Ownership
	United States of America
ZE-MHDT	Zero emission medium and heavy-duty trucks
ZEV	Zero emission vehicles



List of figures

Figure 1: Classification of on-road vehicles in India	
Figure 2: Key features of trucking industry	
Figure 3: Unique operational characteristics of Indian trucking industry	
Figure 4: Broad classification of MHDT	14
Figure 5: Fleet sizes and definitions	16
Figure 6: Indian fleet characteristics	17
Figure 7: Issues faced by truck operators in India	18
Figure 8: Top-level profiling of manufacturers	19
Figure 9: CO ₂ emissions from the MHDT segment in India	22
Figure 10: Electric vehicle adoption trends from 2014-15 to 2021-22	23
Figure 11: Electricity generation by source in India, historical and projected	25
Figure 12: Primary characteristics of freight transport	
Figure 13: MHDT use case classification in India	
Figure 14: Identified barriers and potential enablers towards MHDT electrification	
Figure 15: Demand side business action	
Figure 16: Integrated approach for MHDT electrification	

List of tables

Table 1: Projected growth of MHDTs and its emissions in India	22
Table 2: Comparative analysis of zero emission technologies in transport sect	24
Table 3: Nation-wide policies and targets towards freight electrification	34
Table 4: Policy and regulatory ecosystem for zero emission MHDT	35



Annexure I

Stakeholder mapping in MHDT



DEMAND CREATORS

- **1.** Logistic companies are organised players with large fleets of trucks transporting goods for specific applications only.
- 2. Fleet operators usually comprise individual (driver-owner), small and medium fleets of trucks, providing services to a variety of applications.
- **3. Captive fleets**²³ are typically specialised trucks like petroleum/milk/edible oil tankers, coal handling trucks, LPG bulkers, ready concrete mix trucks etc., branded with corporate logos and exclusively hired for a specific purpose and customer.
- 4. Truck owners and drivers are the ones often interacting directly with the customers. They sometimes get business through their personal influence and credibility, although they do not create demand directly.
- 5. Other demand aggregators include goods manufacturers, construction contractors, e-commerce corporates, booking agents, fleet operators sharing their high demand with individual truck owners and even the logistic companies when their own fleet can't cater to the demand.



SUPPLY SIDE

- **a. OEMs** are Indian and multi-national truck manufacturers who typically manufacture or source all the parts and assemble the truck ready for sale.
- **b. Truck body builders** purchase trucks with half-built cabins from OEMs. They then get the cabin and load body customised from a third party.
- c. Truck subsystem and component suppliers provide the design, development and manufacturing facility for major components (like gearboxes) for in-house OEMs. However, other sub-systems like suspension systems, steering systems, brakes etc., are sourced from local suppliers.
- **d. Fuel suppliers** are one of the prime influencers of policy and regulation in the ICE trucks segment. Implementation of any emission norms for ICE-powered vehicles depends heavily on the adequate supply of appropriate fuel across the nation.
- 23 A captive fleet is a third scheme organization, a shipping company that is a subsidiary of a larger entity that moves its own cargo in a continuous stream.




SUPPORT SERVICES

- a. **Financing:** Apart from banks, non-banking finance companies (NBFCs) also finance the purchase of trucks. At present, this is the dominant mode of finance for the trucking sector though the interest rates charged by the NBFCs are higher than those charged by commercial banks.
- **b. Insurance:** Most truck buyers have been insuring their trucks for the mandatory third-party liability only. But many individual truck buyers have been opting for comprehensive coverage, and this preference is now on the rise in larger fleets as well.
- c. Maintenance and repairs: Many road-side repair workshops provide support services.
- **d. IT services and other associations:** Truck tracking systems are fast catching up, particularly with the advent of e-commerce and digital retail chains. Other support functions like maintenance and payments are also getting digitised rapidly, particularly for large fleets.



GOVERNMENT AND REGULATORY BODIES:

Ministry of Road Transport and Highways (MoRTH) is mainly responsible for regulations and policies for the trucking industry. There are other departments like the Ministry of Power (MoP) for truck CAFE norms and the Ministry of Heavy Industries (MHI) for the EV subsidy framework, which are also major stakeholders. Most regulations are drafted by the Automotive Research Association of India (ARAI) and enforced by Regional Transport Offices (RTO).



Atul Mudaliar Head of Business Actions, India, Climate Group (amudaliar@theclimategroup.org)

Kumar Nitant Senior Project Officer - Energy Transitions, Climate Group (knitant@climategroup.org)

Nupur Ahuja

Project Coordinator - Energy Transitions, Climate Group (nahuja@climategroup.org)



The Climate Change Organisation (The Climate Group) with Company Registration Number: 4964424 and Charity Registration Number: 1102909 The Climate Group, Inc. is a U.S. registered 501(c)3 with EIN 43-2073566 M/s TCCO India Projects Private Limited with Corporate Identity Number U74999DL2018PTC334187